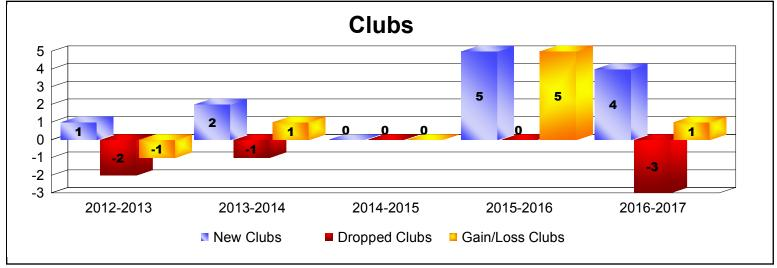
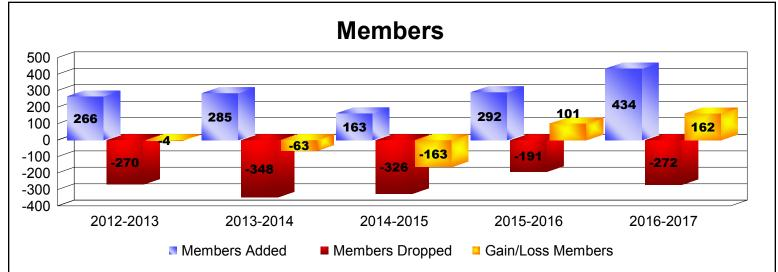
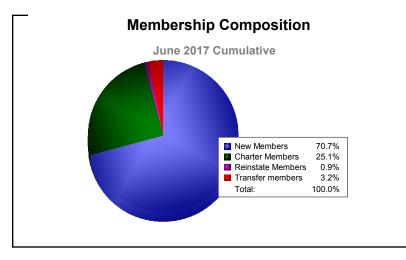
District 310 D

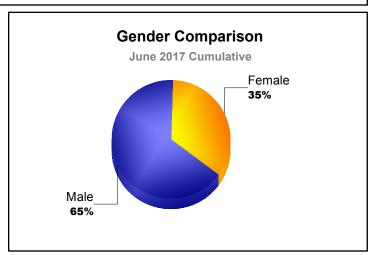
As of June 2017 Cumulative

Year	New Clubs	Dropped Clubs	Gain/ Loss Clubs	New Members	Charter Members	Reinstate Members	Transfer Members	Total Member Added	Total Members Dropped	Gain/ Loss Members
2012-2013	1	-2	-1	166	29	68	3	266	-270	-4
2013-2014	2	-1	1	195	43	43	4	285	-348	-63
2014-2015	0	0	0	146	4	10	3	163	-326	-163
2015-2016	5	0	5	151	120	16	5	292	-191	101
2016-2017	4	-3	1	307	109	4	14	434	-272	162
Average	2	-1	1	193	61	28	6	288	-281	7









MBR0065 Page 1 of 1 7/21/2017 12:50:12PM